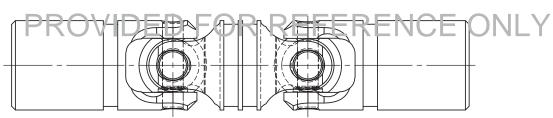
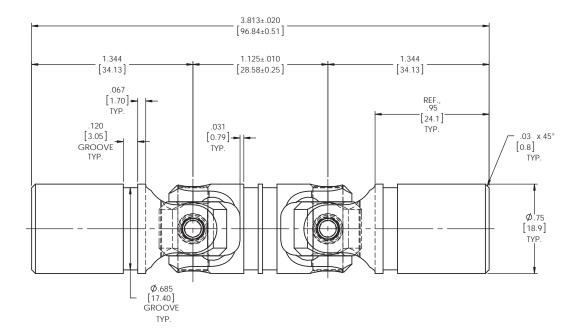
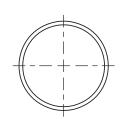
REVISIONS

 ZONE
 REV.
 DESCRIPTION
 DATE
 APPROVED

INFORMATION IN THIS DRAWING







NOTE(s), UNLESS OTHERWISE SPECIFIED.

- (1) UNIVERSAL JOINT IS MARKED W/ "BELDEN" LOGO, PART NUMBER / DRAWING NUMBER, REVISION LEVEL (IF ANY), DATE OF MANUFACTURE (MO/YR), AND BELDEN JOB NUMBER.
- (2) UNIVERSAL JOINT IS LUBRICATED w/ LUBRIPLATE 1200-2, NLGI GRADE 2, AW/EP, LITHIUM GREASE OR EQUIVALENT.
- (3) UNIVERSAL JOINT IS CAPABLE OF OPERATING AT ANY ANGLE UP TO AND INCLUDING 45°, 90° FOR THE DOUBLE UNIVERSAL JOINT.
- (4) UNIVERSAL JOINT HAS STANDARD GROOVES TO ACCEPT INSTALLATION OF PROTECTIVE COVERS (BOOTS). BOOTS AVAILABLE SEPARATELY. REFER TO BELDEN CATALOG, WEBSITE, OR CONTACT BELDEN SALES.
- (5) REFER TO BELDEN CATALOG, WEBSITE, OR CONTACT BELDEN SALES FOR TORQUE CAPACITY.
- (6) THIS DRAWING REPRESENTS A STANDARD BELDEN ITEM.
 CUSTOM UNIVERSAL JOINTS ARE AVAILABLE UPON REQUEST. PLEASE CONTACT BELDEN SALES.

BELDEN PART NUMBER: DUJ-SS750x00

DO NOT SCALE DRAWING

| DO NOT SCALE DIAWING | | | | | | | | |
|---|--|--------------------------------|-----------|------|---------|--------|-----------------------------|------------|
| UNLESS OTHERWISE SPECIFIED | STANDARD TOLERANCES, UNLESS OTHERWISE SPECIFIED | MATERIAL CT A IN IL ECC. CTEEL | | NAME | DATE | | Belden Incorpora | ated |
| BREAK ALL SHARP CORNERS | | STAINLESS STEEL | DRAWN | JP | 23JUL12 | | www.beldenuniversal. | com |
| DE-BURR ALL FEATURES | DIMENSIONS ARE IN INCHES [mm] | | CHECKED | RNK | 24JUL12 | TITLE: | | |
| TURNED SURFACES: 63 | ANGULAR MACHINED: ±1.0° FRACTIONAL: ±.015" | SEE DETAIL | ENG APPR. | | 24JUL12 | | ASSEMBLY, DOI | JBLE |
| 125/ | TWO PLACE DECIMAL: ±.010" | DRAWINGS | MFG APPR. | | | | UNIVERSAL JO | TIAL |
| MILLED SURFACES: V | THREE PLACE DECIMAL: ±.005" FOUR PLACE DECIMAL: ±.0005" | | Q.A. | | | | ONIVERSAL 3C | IIVI |
| PROPRIETARY AND CONFIDENTIAL | CONCENTRICITY: .0025" T.I.R. | | COMMENTS: | | | | | |
| THE INFORMATION CONTAINED IN THIS DRAWING IS THE SOLE PROPERTY OF | ALL HOLES TO BE LOCATED ON | NONE | | | | SIZE | DWG. NO. | REV |
| BELDEN INCORPORATED. ANY | CENTERLINE (Q) WITHIN .005" T.I.R. | NONE | | | | (C | DUJ-SS750x00 | |
| REPRODUCTION IN PART OR AS A WHOLE WITHOUT THE WRITTEN PERMISSION OF | INTERPRET GEOMETRIC TOLERANCES | | | | | _ | | |
| BELDEN INCORPORATED IS PROHIBITED. | I.A.W. ANSI Y14.5M-1982 | | | | | SCAL | E: 2.5:1 WT (Lbs): 0.397 SH | EET 1 OF 2 |
| , | | 1 | - | | | | | |